

Standard BPO, Drive-By v2 1233 Fawn Lily Drive, Patterson, CA 95363

Please Note: This report was completed with the following assumptions: Market Approach: **Fair Market Price**, Marketing Time: **Typical**. Important additional information relating to this report, including use and restrictions, is contained in an attached addendum which is an integral part of this report.

Inspection Date0Loan Number3	1233 Fawn Lily Drive, Patterson, CA 95363 03/20/2019 35044 BPF2		Order ID Date of Rep APN) 26213910	
Tracking IDs							
Order Tracking ID CS FundingBatch59 03.19.2019			Tracking ID 1	CS Fundi	ngBatch59 03.19.	2019	
Tracking ID 2			Tracking ID 3				
I. General Condition	ons						
Property Type		SFR		Condition Co	nments		
Occupancy		Occupied	Subject appears to be in Average condition,				
Ownership Type		Fee Simple		damages and no upgrades have been made.			
Property Condition		Average					
Estimated Exterior I	\$0						
Estimated Interior R	epair Cost	\$0					
Total Estimated Rep	air	\$0					
HOA		No					
Visible From Street		Visible					
II. Subject Sales &	Listing His	story					
Current Listing Stat	us	Not Currently I	Listed	Listing Histor	y Comments		
Listing Agency/Firm				There is no Listing or Sales recently.			
Listing Agent Name							
Listing Agent Phone)						
# of Removed Listin Previous 12 Months		0					
# of Sales in Previou Months	us 12	0					
	ginal List Price	Final List Date	Final List Price	Result	Result Date	Result Price	Source
III. Neighborhood	& Market D	Data					
Location Type	Location Type Suburban			Neighborhood Comments			
Local Economy		Stable		Comps selected for this report are all settled properties within the subjects market considered to be the best available at the time of the inspection and good indicators of market value. Note that overall market Condition has been taken into account in arriving at final opinion of value. Current recent sales, under contract sales and active			
Sales Prices in this Neighborhood	•	Low: \$360,00 High: \$550,00					indicators of
Market for this type	of property		able for the				value.
		past o months	. .	Current recent	sales, under d	contract sales and	active

IV. Current Listings

IV. Current Listings				
	Subject	Listing 1 *	Listing 2	Listing 3
Street Address	1233 Fawn Lily Drive	310 Summer Phlox Ln	219 Sorrel Ct	250 Lavender Ln
City, State	Patterson, CA	Patterson, CA	Patterson, CA	Patterson, CA
Zip Code	95363	95363	95363	95363
Datasource	Tax Records	MLS	MLS	MLS
Miles to Subj.		0.36 ¹	0.53 ¹	0.57 ¹
Property Type	SFR	SFR	SFR	SFR
Original List Price \$	\$	\$499,900	\$415,000	\$464,999
List Price \$		\$454,900	\$415,000	\$446,999
Original List Date		10/15/2018	01/30/2019	03/17/2019
DOM · Cumulative DOM	·	134 · 157	3 · 50	3 · 4
Age (# of years)	14	14	15	6
Condition	Average	Average	Average	Average
Sales Type		Fair Market Value	Fair Market Value	Fair Market Value
Style/Design	2 Stories Colonial	2 Stories Colonial	2 Stories Colonial	2 Stories Colonial
# Units	1	1	1	1
Living Sq. Feet	3,434	3,617	3,122	2,974
Bdrm · Bths · ½ Bths	4 · 3	5 · 3 · 1	4 · 3	5·3
Total Room #	9	11	9	10
Garage (Style/Stalls)	Attached 3 Car(s)	Attached 3 Car(s)	Attached 3 Car(s)	Attached 3 Car(s)
Basement (Yes/No)	No	No	No	No
Basement (% Fin)	0%	0%	0%	0%
Basement Sq. Ft.				
Pool/Spa				
Lot Size	0.17 acres	0.15 acres	0.18 acres	0.19 acres
Other	None	None	None	None

Listing Comments Why the comparable listing is superior or inferior to the subject.

Listing 1 Similar in Lot Size, Year, Full Bath, Garage. Superior in Bed Room, Sqft. List 1: Lot Size: \$100; Bed Room: -\$2,000; Half Bath: -\$500; Sqft: -\$7,678; Total: -\$10,078

Listing 2 Similar in Lot Size, Year, Bed Room, Full Bath, Garage. Inferior in Sqft. List 2: Lot Size: -\$50; Year: \$100; Sqft: \$13,091; Total: \$13,141

Listing 3 Similar in Lot Size, Full Bath, Garage. Superior in Year, Bed Room. Inferior in Sqft. List 3: Lot Size: -\$100; Year: -\$800; Bed Room: -\$2,000; Sqft: \$19,301; Total: \$16,401

* Listing 1 is the most comparable listing to the subject.

¹ Comp's "Miles to Subject" was calculated by the system.
² Comp's "Miles to Subject" provided by Real Estate Professional.

³ Subject \$/ft based upon as-is sale price.

V Recent Sales

V. Recent Sales				
	Subject	Sold 1	Sold 2	Sold 3 *
Street Address	1233 Fawn Lily Drive	1111 Cabanel Ln	1438 Daisy Dr	1454 Horizon Ln
City, State	Patterson, CA	Patterson, CA	Patterson, CA	Patterson, CA
Zip Code	95363	95363	95363	95363
Datasource	Tax Records	MLS	MLS	MLS
Miles to Subj.		0.32 ¹	0.45 ¹	0.40 ¹
Property Type	SFR	SFR	SFR	SFR
Original List Price \$		\$410,000	\$455,000	\$439,900
List Price \$		\$410,000	\$445,999	\$439,900
Sale Price \$		\$425,000	\$430,000	\$442,000
Type of Financing		Fha	Conventional	Va
Date of Sale		11/15/2018	2/13/2019	12/27/2018
DOM · Cumulative DOM	•	42 · 80	106 · 146	10 · 50
Age (# of years)	14	14	12	13
Condition	Average	Average	Average	Average
Sales Type		Fair Market Value	Fair Market Value	Fair Market Value
Style/Design	2 Stories Colonial	2 Stories Colonial	2 Stories Colonial	2 Stories Colonial
# Units	1	1	1	1
Living Sq. Feet	3,434	3,138	3,496	2,743
Bdrm · Bths · ½ Bths	4 · 3	4 · 3 · 1	4 · 3	4 · 2 · 1
Total Room #	9	10	9	10
Garage (Style/Stalls)	Attached 3 Car(s)	Attached 3 Car(s)	Attached 2 Car(s)	Attached 2 Car(s)
Basement (Yes/No)	No	No	No	No
Basement (% Fin)	0%	0%	0%	0%
Basement Sq. Ft.	%			
Pool/Spa				Pool - Yes
Lot Size	0.17 acres	0.17 acres	0.16 acres	0.17 acres
Other	None	None	None	None
Net Adjustment		+\$11,920	-\$1,751	+\$25,393
Adjusted Price		\$436,920	\$428,249	\$467,393

Reasons for Adjustments Why the comparable sale is superior or inferior to the subject.

Sold 1 Similar in Lot Size, Year, Bed Room, Full Bath, Garage. Inferior in Sqft. Sale 1: Half Bath: -\$500; Sqft: \$12,420; Total: \$11,920

Sold 2 Similar in Lot Size, Year, Bed Room, Full Bath, Sqft. Inferior in Garage. Sale 2: Lot Size: \$50; Year: -\$200; Sqft: -\$2,601; Garage: \$1,000; Total: -\$1,751

Sold 3 Similar in Lot Size, Year, Bed Room. Inferior in Full Bath, Sqft, Garage. Sale 3: Year: -\$100; Full Bath: \$1,000; Half Bath: -\$500; Sqft: \$28,993; Garage: \$1,000; Pool: -\$5,000; Total: \$25,393

* Sold 3 is the most comparable sale to the subject.

¹ Comp's "Miles to Subject" was calculated by the system.
² Comp's "Miles to Subject" provided by Real Estate Professional.
³ Subject \$/ft based upon as-is sale price.

VI. Marketing Strategy

vi. Marketing offategy		
	As Is Price	Repaired Price
Suggested List Price	\$466,000	\$466,000
Sales Price	\$444,000	\$444,000
30 Day Price	\$422,000	
Commonte Pogarding Pric	ing Stratogy	

Comments Regarding Pricing Strategy

The value of the subject is in line with the current market trends. The comps used in this report strongly support the subject value. The value is well bracketed by the Sold comps to arrive at a value that the subject can successfully be sold for.

VII. Clear Capital Quality Assurance Comments Addendum

Reviewer's The broker's as-is conclusion reflects the market for the subject. Comps are within a reasonable distance, relatively current, and accurately reflect the subject's defining characteristics. Thus, the as-is conclusion appears to be adequately supported.

Address1233 Fawn Lily Drive, Patterson, CA 95363Loan Number35044Suggested List\$466,000

Suggested Repaired \$466,000

Sale \$444,000



Subject 1233 Fawn Lily Dr

View Front



Subject 1233 Fawn Lily Dr

View Address Verification

VIII. Property Images (continued)

Address1233 Fawn Lily Drive, Patterson, CA 95363Loan Number35044Suggested List\$466,000

Suggested Repaired \$466,000

Sale \$444,000



Subject 1233 Fawn Lily Dr

View Side



Subject 1233 Fawn Lily Dr

View Side

Address1233 Fawn Lily Drive, Patterson, CA 95363Loan Number35044Suggested List\$466,000

Sale \$444,000



Subject 1233 Fawn Lily Dr

View Street




1233 Fawn Lily Dr Subject Comment "Sign"

View Street

Address1233 Fawn Lily Drive, Patterson, CA 95363Loan Number35044Suggested List\$466,000

Sale \$444,000



Listing Comp 1

View Front



Listing Comp 2


View Front

VIII. Property Images (continued)

		D // 04.05000
Address	1233 Fawn Lily Drive,	Patterson, CA 95363
Loan Number	35044	Suggested List \$466,000

Suggested Repaired \$466,000

Sale \$444,000



Listing Comp 3

View Front



Sold Comp 1

View Front

VIII. Property Images (continued)

Address1233 Fawn Lily Drive, Patterson, CA 95363Loan Number35044Suggested List\$466,000

Suggested Repaired \$466,000

Sale \$444,000



Sold Comp 2

View Front



Sold Comp 3

View Front

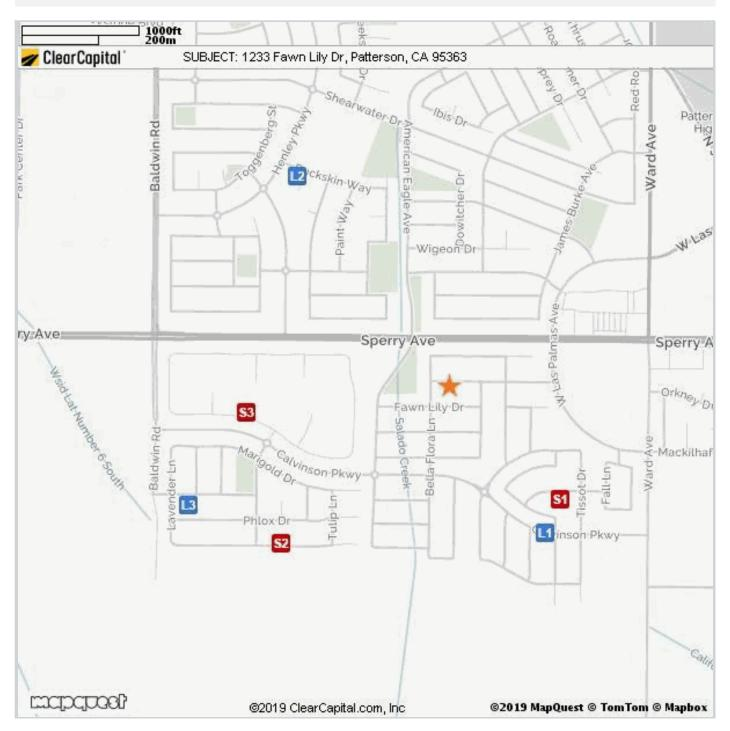
ClearMaps Addendum



🛧 1233 Fawn Lily Drive, Patterson, CA 95363 Loan Number 35044 Suggested List \$466,000

Suggested Repaired \$466,000

Sale \$444,000



Comparable	Address	Miles to Subject	Mapping Accuracy
★ Subject	1233 Fawn Lily Dr, Patterson, CA		Parcel Match
Listing 1	310 Summer Phlox Ln , Patterson, CA	0.36 Miles ¹	Parcel Match
Listing 2	219 Sorrel Ct, Patterson, CA	0.53 Miles ¹	Parcel Match
Listing 3	250 Lavender Ln , Patterson, CA	0.57 Miles ¹	Parcel Match
S1 Sold 1	1111 Cabanel Ln , Patterson, CA	0.32 Miles ¹	Parcel Match
Sold 2	1438 Daisy Dr , Patterson, CA	0.45 Miles ¹	Parcel Match
Sold 3	1454 Horizon Ln , Patterson, CA	0.40 Miles ¹	Parcel Match

¹ The Comparable "Distance from Subject" value has been calculated by the Clear Capital system. ² The Comparable "Distance from Subject" value has been provided by the Real Estate Professional.

Market Approach and Market Time

The Market Approach of this report, as established by the customer, is: **Fair Market Price**. (See definition below.) The Marketing Time as specified by the customer is **Typical**. (See definition below.)

Definitions:	
Fair Market Price	A price at which the property would sell between a willing buyer and a willing seller neither being compelled by undue pressure and both having reasonable knowledge of relevant facts.
Distressed Price	A price at which the property would sell between a willing buyer and a seller acting under duress.
Marketing Time	The amount of time the property is exposed to a pool of prospective buyers before going into contract. The customer either specifies the number of days, requests a marketing time that is typical to the subject's market area and/or requests an abbreviated marketing time.
Typical for Local Market	The estimated time required to adequately expose the subject property to the market resulting in a contract of sale.

Report Instructions

This section shows the instructions that were approved by the customer and provided to the broker prior to completing the report.

*** Please Note: This is a RUSH assignment. Do not accept if you cannot meet the current due date and time. Please reference the set terms and contact Clear Capital at 530.582.5011 if you require any changes. Thanks! ***

Instructions last updated: 7/17/2017

Purpose:

Please determine a fair market price for this property at which it would sell in a typical marketing time for the area.

Customer Specific Requests:

If the property is commercial or mixed use, please stop and contact Clear Capital as soon as possible

Form Help:

There are blue question marks (?) throughout this form. These are designed to offer guidance for that particular section of the form. Please click on them for help.

Comparable Requirements:

1. Please use fair market comps from the same neighborhood, block or subdivision whenever possible.

2. Please only use REO comparables if the market is driven by REOs and they are comparable in characteristics and condition.

3. Please use comps that have closed in the past 3 months to show the current market conditions or comment in the report if this is not possible. In rapidly changing markets, active listing comps should be given equal or greater weight than sold comps in your analysis.

Standard Instructions:

1. Clear Capital Code Of Conduct - Please make sure that you are always abiding by the Clear Capital Code of Conduct when completing valuation reports.

2. If the subject is currently listed, please consider all available information pertaining to the subject's condition. This information should be utilized when developing the assumption of the subject's condition.

3. Use the subject characteristics provided in the report Grid (if preloaded) to evaluate the property. This information is from a full interior appraisal and is assumed to be most accurate. If your inspection reveals obvious inaccuracies, please explain in the narrative of the report.

 Include sufficient detail to help our mutual customer gain a complete understanding of the subject's neighborhood such as neighborhood desirability, amenities, parks, schools, commercial or industrial influences, REO activity, traffic, board-up-homes, etc.
Do not approach occupants or owners.

6. If the subject is a Commercial property, contact Clear Capital immediately at 530-582-5011 for direction on how to proceed with the report.

7. Please do not accept if you or your office has completed a report on this property in the last month, are currently listing this property, or have any vested interest in the subject property.

8. Clear Capital does not allow any log ins from IP addresses from foreign countries. This includes, but is not limited to; data entry services, form completion services, etc. Also, it is against Clear Capital code of conduct to share your password with anyone who is not a W2 employee in your office.

9. Clear Capital and our mutual customers greatly appreciate your expertise. If you cannot personally inspect the property, select comparables, and determine a price for the subject, please do not accept this report. Per the standards and guidelines adopted by Clear Capital and other industry leaders, the use of assistants to complete any of the aforementioned tasks is not permitted.

Due to the importance of an independent opinion of price, please do not discuss your price with anyone or be influenced by list price, pending offers, accept comp packets, repair estimates or the listing agent's opinion.

1. One current, original photo of the front of the subject 2. One address verification photo 3. One street scene photo looking down the street 4. MLS listing and sold comp photos required, please comment if no MLS.

Broker Information

Broker Name	Alfred Younan	Company/Brokerage	Metro Realty Pros
License No	01718008		
License Expiration	07/30/2019	License State	CA
Phone	2092024201	Email	alfred@metro-realtypros.com
Broker Distance to Subject	16.53 miles	Date Signed	03/21/2019

By confirming the above contact and real estate license information and submitting the report, the above signed hereby certifies and agrees that: 1) I personally took the pictures, selected comparables, and determined the price conclusion. 2) To the best of my knowledge, the statements of fact contained in this report are true and correct. 3) The reported analyses, opinions, and conclusions are my personal, impartial, and unbiased professional analyses, opinions, and conclusions. 4) I have no present or prospective interest in the property that is the subject of this report and no personal interest with respect to the parties involved. 5) I have no bias with respect to the property that is the subject of this report or to the parties involved with this assignment. 6) My compensation for completing this assignment is not contingent upon the development or reporting of a predetermined price point. 7) I did not base, either partially or completely, my analysis and/or opinion and conclusions in this report or race, color, religion, sex, age, marital status, handicap, familial status, or national origin of either the prospective owners or occupants of the subject property or of the present owners or occupants of the properties in the vicinity of the subject property or on any other basis prohibited by law. 8) I maintain errors and omissions insurance, to the extent required by state law, for all liability associated with the preparation of this Report.

Disclaimer

This document is not an appraisal as defined by USPAP (Uniform Standards of Professional Appraisal Practice). It is not to be construed as an appraisal and may not be used as such for any purpose.

Unless otherwise specifically agreed to in writing:

The intended purpose of this report is to assist the Clear Capital account holder in making decisions within the scope of applicable statutory and regulatory requirements and performing required due diligence. This document is provided solely for the use of the Clear Capital account holder and not any other party, is not intended as any guarantee of value and/or condition of the subject property and should not be relied on as such. In the event that this document is found to be defective, incorrect, negligently prepared or unfit for its authorized use, Clear Capital's sole liability shall be to promptly refund the total fee expended by the account holder for this report or to replace it at no charge to the account holder, but in no event shall Clear Capital be responsible to the account holder for any indirect or consequential damages whatsoever. This warranty is in lieu of all other warranties, express or implied, except where otherwise required by law. The account holder shall notify Clear Capital within thirty (30) days of this report's delivery to the account holder if it believes that this document is defective, incorrect, negligently prepared or unfit for its authorized use. Under no circumstances may Clear Capital forms or their contents be published, copied, replicated, or mimicked.