42566Loan Number

\$272,000• As-Is Value

by ClearCapital

Please Note: This report was completed with the following assumptions: Market Approach: Fair Market Price, Marketing Time: Typical. Important additional information relating to this report, including use and restrictions, is contained in an attached addendum which is an integral part of this report.

| Address Inspection Date Loan Number Borrower Name | 9707 Highland View Drive, Dallas, TX 75238 11/23/2020 42566 Catamount Properties 2018 LLC | Order ID Date of Report APN County | 6953038 11/24/2020 00000791112 Dallas | Property ID | 29148930 |
|--|--|---|--|-------------|----------|
| Tracking IDs | | | | | |
| Order Tracking ID | 1122BPOs | Tracking ID 1 | 42566 | | |
| Tracking ID 2 | | Tracking ID 3 | | | |

| General Conditions | | |
|---------------------------------------|---|---|
| Owner | HUTCHISON MARY E | Condition Comments |
| R. E. Taxes | \$7,126 | Based on exterior observations, subject property appeared to be |
| Assessed Value | \$252,650 | in average condition, consistent with age and neighborhood. |
| Zoning Classification | residential | Subject current property taxes reflect no exemptions. |
| Property Type | SFR | |
| Occupancy | Occupied | |
| Ownership Type | Fee Simple | |
| Property Condition | Average | |
| Estimated Exterior Repair Cost | | |
| Estimated Interior Repair Cost | | |
| Total Estimated Repair | | |
| НОА | Royal Highlands Village | |
| Association Fees | \$150 / Month (Pool,Landscaping,Insurance) | |
| Visible From Street | Visible | |
| Road Type | Public | |

| Neighborhood & Market Data | | | | |
|-----------------------------------|-------------------------------------|--|--|--|
| Location Type | Suburban | Neighborhood Comments | | |
| Local Economy | Stable | Subject property is located in an established suburban | | |
| Sales Prices in this Neighborhood | Low: \$43,000 High: \$930,000 | neighborhood consisting of predominantly single family detached homes. | | |
| Market for this type of property | Increased 2 % in the past 6 months. | | | |
| Normal Marketing Days | <90 | | | |

by ClearCapital

42566 238 Loan Number **\$272,000**• As-Is Value

| Current Listings | | | | |
|------------------------|--------------------------|-----------------------|-----------------------|-----------------------|
| | Subject | Listing 1 | Listing 2 * | Listing 3 |
| Street Address | 9707 Highland View Drive | 8311 Coppertowne Ct | 10607 Hillpoint Dr | 8623 Brittania Ct |
| City, State | Dallas, TX | Dallas, TX | Dallas, TX | Dallas, TX |
| Zip Code | 75238 | 75243 | 75238 | 75243 |
| Datasource | Tax Records | MLS | MLS | MLS |
| Miles to Subj. | | 0.50 1 | 0.04 1 | 0.39 1 |
| Property Type | SFR | SFR | SFR | SFR |
| Original List Price \$ | \$ | \$259,900 | \$272,500 | \$340,000 |
| List Price \$ | | \$256,900 | \$272,500 | \$325,000 |
| Original List Date | | 10/16/2020 | 10/16/2020 | 10/23/2020 |
| DOM · Cumulative DOM | | 39 · 39 | 39 · 39 | 14 · 32 |
| Age (# of years) | 47 | 26 | 47 | 28 |
| Condition | Average | Average | Average | Good |
| Sales Type | | Fair Market Value | Fair Market Value | Fair Market Value |
| Location | Neutral ; Residential | Neutral ; Residential | Neutral ; Residential | Neutral ; Residential |
| View | Neutral ; Residential | Neutral ; Residential | Neutral ; Residential | Neutral ; Residential |
| Style/Design | 2 Stories townhome | 2 Stories townhome | 2 Stories townhome | 2 Stories townhome |
| # Units | 1 | 1 | 1 | 1 |
| Living Sq. Feet | 2,088 | 1,812 | 1,706 | 2,003 |
| Bdrm · Bths · ½ Bths | 3 · 2 · 1 | 3 · 2 · 1 | 3 · 2 | 3 · 3 |
| Total Room # | 7 | 7 | 7 | 7 |
| Garage (Style/Stalls) | Attached 2 Car(s) | Attached 2 Car(s) | Attached 2 Car(s) | Attached 2 Car(s) |
| Basement (Yes/No) | No | No | No | No |
| Basement (% Fin) | 0% | 0% | 0% | 0% |
| Basement Sq. Ft. | | | | |
| Pool/Spa | | | | |
| Lot Size | 0.08 acres | 0.04 acres | 0.08 acres | 0.08 acres |
| Other | fireplace | fireplace | fireplace | fireplace |
| | | | | |

^{*} Listing 2 is the most comparable listing to the subject.

Listing Comments Why the comparable listing is superior or inferior to the subject.

- Listing 1 smaller square footage, nearby location, newer construction, same bed/bath/garage count, smaller lot size
- Listing 2 smaller square footage, same complex, same age, same bed/garage count, 1 less half bath, similar lot size
- **Listing 3** similar square footage, nearby location, newer construction, same bed/garage count, additional full bath, similar lot size, updated

¹ Comp's "Miles to Subject" was calculated by the system.

² Comp's "Miles to Subject" provided by Real Estate Professional.

³ Subject \$/ft based upon as-is sale price.

| Recent Sales | | | | |
|------------------------|--------------------------|-----------------------|-----------------------|-----------------------|
| | Subject | Sold 1 | Sold 2 * | Sold 3 |
| Street Address | 9707 Highland View Drive | 9515 Highland View Dr | 9724 Highland View Dr | 9606 Orchard Hill |
| City, State | Dallas, TX | Dallas, TX | Dallas, TX | Dallas, TX |
| Zip Code | 75238 | 75238 | 75238 | 75243 |
| Datasource | Tax Records | MLS | MLS | MLS |
| Miles to Subj. | | 0.22 1 | 0.06 1 | 0.32 1 |
| Property Type | SFR | SFR | SFR | SFR |
| Original List Price \$ | | \$260,000 | \$300,000 | \$329,000 |
| List Price \$ | | \$260,000 | \$292,000 | \$329,000 |
| Sale Price \$ | | \$253,500 | \$295,000 | \$315,000 |
| Type of Financing | | Cash | Va | Va |
| Date of Sale | | 08/27/2020 | 08/14/2020 | 08/13/2020 |
| DOM · Cumulative DOM | | 1 · 41 | 38 · 71 | 16 · 37 |
| Age (# of years) | 47 | 46 | 47 | 45 |
| Condition | Average | Average | Good | Good |
| Sales Type | | Fair Market Value | Fair Market Value | Fair Market Value |
| Location | Neutral ; Residential | Neutral ; Residential | Neutral ; Residential | Neutral ; Residential |
| View | Neutral ; Residential | Neutral ; Residential | Neutral ; Residential | Beneficial ; Water |
| Style/Design | 2 Stories townhome | 1 Story townhome | 2 Stories townhome | 2 Stories townhome |
| # Units | 1 | 1 | 1 | 1 |
| Living Sq. Feet | 2,088 | 1,434 | 1,876 | 1,989 |
| Bdrm · Bths · ½ Bths | 3 · 2 · 1 | 2 · 2 | 3 · 2 · 1 | 3 · 2 · 1 |
| Total Room # | 7 | 6 | 7 | 7 |
| Garage (Style/Stalls) | Attached 2 Car(s) | Attached 2 Car(s) | Attached 2 Car(s) | Attached 2 Car(s) |
| Basement (Yes/No) | No | No | No | No |
| Basement (% Fin) | 0% | 0% | 0% | 0% |
| Basement Sq. Ft. | | | | |
| Pool/Spa | | | | |
| Lot Size | 0.08 acres | 0.09 acres | 0.14 acres | 0.09 acres |
| Other | fireplace | fireplace | fireplace | fireplace |
| Net Adjustment | | | 40.00 | |
| not rajuotinont | | +\$22,000 | -\$24,500 | -\$30,000 |

^{*} Sold 2 is the most comparable sale to the subject.

Reasons for Adjustments Why the comparable sale is superior or inferior to the subject.

- Sold 1 smaller square footage, same complex, similar age, similar garage size, similar lot size, 1 less half bath, end unit
- **Sold 2** slightly smaller square footage, same complex, same age, same bed/bath/garage count, larger lot size, end unit, updated, \$5500 seller paid closing costs
- Sold 3 similar square footage, nearby location, similar age, same bed/bath/garage count, similar lot size, updated, creek view

¹ Comp's "Miles to Subject" was calculated by the system.

² Comp's "Miles to Subject" provided by Real Estate Professional.

³ Subject \$/ft based upon as-is sale price.

| Current Listing S | Status | Not Currently L | isted | Listing Histor | v Comments | | |
|-----------------------------|------------------------|--------------------|---------------------|----------------|--------------------|------------------|--------|
| Listing Agency/F | | , | | | perty sold 11/13/2 | 0 for \$220,000. | |
| Listing Agent Na | me | | | | | | |
| Listing Agent Ph | one | | | | | | |
| # of Removed Li Months | stings in Previous 1 | 2 0 | | | | | |
| # of Sales in Pre Months | evious 12 | 1 | | | | | |
| Original List Date | Original List Price | Final List Date | Final List Price | Result | Result Date | Result Price | Source |
| 07/06/2020 | \$249,000 | 07/21/2020 | \$229,000 | Sold | 11/13/2020 | \$220,000 | MLS |

| | As Is Price | Repaired Price | | | |
|------------------------------|-------------|----------------|--|--|--|
| Suggested List Price | \$275,000 | \$275,000 | | | |
| Sales Price | \$272,000 | \$272,000 | | | |
| 30 Day Price | \$250,000 | | | | |
| Comments Regarding Pricing S | trategy | | | | |

Clear Capital Quality Assurance Comments Addendum

Reviewer's The broker's as-is conclusion reflects the market for the subject. Comps are within a reasonable distance, relatively current, and accurately reflect the subject's defining characteristics. Thus, the as-is conclusion appears to be adequately supported.

Client(s): Wedgewood Inc

Property ID: 29148930

Subject Photos



Front



Street



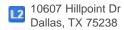
Address Verification

Listing Photos



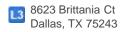


Front





Front





Front

Sales Photos





Front

9724 Highland View Dr Dallas, TX 75238

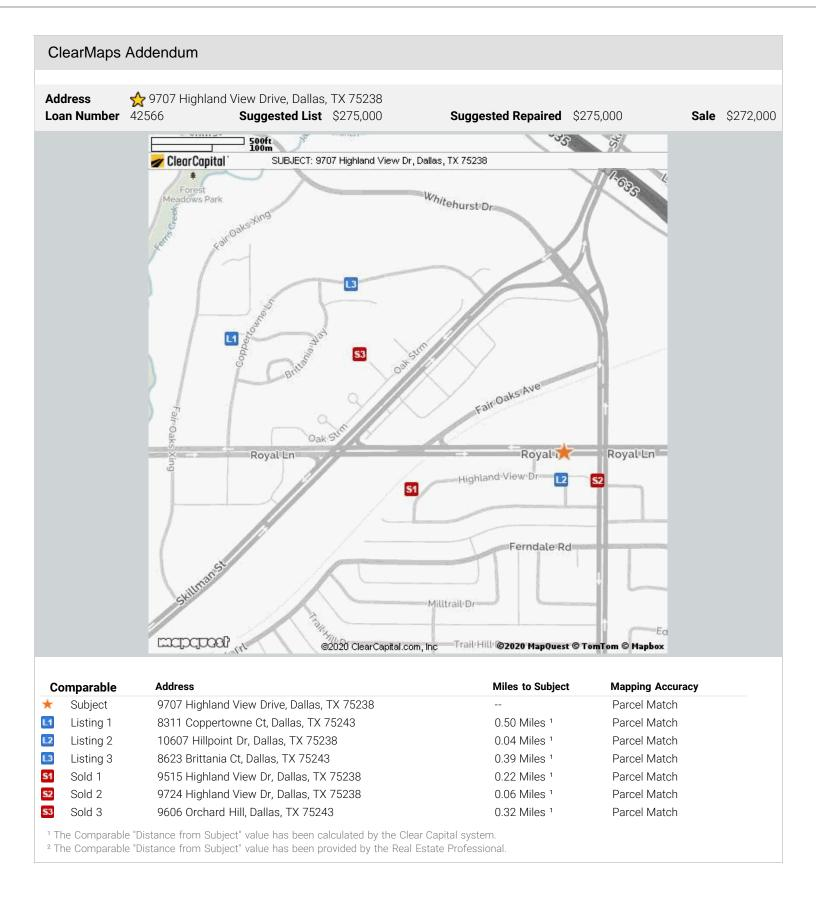


Front

9606 Orchard Hill Dallas, TX 75243



Front



42566 Loan Number **\$272,000**• As-Is Value

Addendum: Report Purpose

by ClearCapital

Market Approach and Market Time

The Market Approach of this report, as established by the customer, is: **Fair Market Price**. (See definition below.) The Marketing Time as specified by the customer is **Typical**. (See definition below.)

Definitions:

Fair Market Price A price at which the property would sell between a willing buyer and a willing seller neither being

compelled by undue pressure and both having reasonable knowledge of relevant facts.

Distressed Price A price at which the property would sell between a willing buyer and a seller acting under duress.

Marketing Time The amount of time the property is exposed to a pool of prospective buyers before going into contract.

The customer either specifies the number of days, requests a marketing time that is typical to the

subject's market area and/or requests an abbreviated marketing time.

Typical for Local Market The estimated time required to adequately expose the subject property to the market resulting in a

contract of sale.

Client(s): Wedgewood Inc

Property ID: 29148930

Effective: 11/23/2020 Page: 9 of 12

42566 Loan Number **\$272,000**As-Is Value

by ClearCapital

Addendum: Report Purpose - cont.

Report Instructions

This section shows the instructions that were approved by the customer and provided to the broker prior to completing the report. Instructions last updated: 7/17/2017

Purpose:

Please determine a fair market price for this property at which it would sell in a typical marketing time for the area.

Customer Specific Requests:

If the property is commercial or mixed use, please stop and contact Clear Capital as soon as possible

Form Help:

There are blue question marks (?) throughout this form. These are designed to offer guidance for that particular section of the form. Please click on them for help.

Comparable Requirements:

- 1. Please use fair market comps from the same neighborhood, block or subdivision whenever possible.
- 2. Please only use REO comparables if the market is driven by REOs and they are comparable in characteristics and condition.
- 3. Please use comps that have closed in the past 3 months to show the current market conditions or comment in the report if this is not possible. In rapidly changing markets, active listing comps should be given equal or greater weight than sold comps in your analysis. Standard Instructions:
- 1. Clear Capital Code Of Conduct Please make sure that you are always abiding by the Clear Capital Code of Conduct when completing valuation reports.
- 2. If the subject is currently listed, please consider all available information pertaining to the subject's condition. This information should be utilized when developing the assumption of the subject's condition.
- 3. Use the subject characteristics provided in the report Grid (if preloaded) to evaluate the property. This information is from a full interior appraisal and is assumed to be most accurate. If your inspection reveals obvious inaccuracies, please explain in the narrative of the report.
- 4. Include sufficient detail to help our mutual customer gain a complete understanding of the subject's neighborhood such as neighborhood desirability, amenities, parks, schools, commercial or industrial influences, REO activity, traffic, board-up-homes, etc.
- 5. Do not approach occupants or owners.
- 6. If the subject is a Commercial property, contact Clear Capital immediately at 530-582-5011 for direction on how to proceed with the report.
- 7. Please do not accept if you or your office has completed a report on this property in the last month, are currently listing this property, or have any vested interest in the subject property.
- 8. Clear Capital does not allow any log ins from IP addresses from foreign countries. This includes, but is not limited to; data entry services, form completion services, etc. Also, it is against Clear Capital code of conduct to share your password with anyone who is not a W2 employee in your office.
- 9. Clear Capital and our mutual customers greatly appreciate your expertise. If you cannot personally inspect the property, select comparables, and determine a price for the subject, please do not accept this report. Per the standards and guidelines adopted by Clear Capital and other industry leaders, the use of assistants to complete any of the aforementioned tasks is not permitted.

Client(s): Wedgewood Inc

Property ID: 29148930

Page: 10 of 12

42566 Loan Number **\$272,000**• As-Is Value

by ClearCapital

Report Instructions - cont.

Due to the importance of an independent opinion of price, please do not discuss your price with anyone or be influenced by list price, pending offers, accept comp packets, repair estimates or the listing agent's opinion.

1. One current, original photo of the front of the subject 2. One address verification photo 3. One street scene photo looking down the street 4. MLS listing and sold comp photos required, please comment if no MLS.

Client(s): Wedgewood Inc Property ID: 29148930 Effect

Effective: 11/23/2020 Page: 11 of 12

42566 Loan Number **\$272,000**• As-Is Value

by ClearCapital

Broker Information

Broker Name Christopher Flaugh Company/Brokerage Ebby Halliday Realtors

License No 511233 Address 10409 REMINGTON LANE DALLAS

License Expiration 08/31/2021 License State TX

Phone 2142885300 Email CHRISFLAUGH@HOTMAIL.COM

Broker Distance to Subject 7.72 miles **Date Signed** 11/24/2020

By confirming the above contact and real estate license information and submitting the report, the above signed hereby certifies and agrees that: 1) I personally took the pictures, selected comparables, and determined the price conclusion. 2) To the best of my knowledge, the statements of fact contained in this report are true and correct. 3) The reported analyses, opinions, and conclusions are my personal, impartial, and unbiased professional analyses, opinions, and conclusions. 4) I have no present or prospective interest in the property that is the subject of this report and no personal interest with respect to the parties involved. 5) I have no bias with respect to the property that is the subject of this report or to the parties involved with this assignment. 6) My compensation for completing this assignment is not contingent upon the development or reporting of a predetermined price point. 7) I did not base, either partially or completely, my analysis and/or opinion and conclusions in this report on race, color, religion, sex, age, marital status, handicap, familial status, or national origin of either the prospective owners or occupants of the subject property or of the present owners or occupants of the properties in the vicinity of the subject property or on any other basis prohibited by law. 8) I maintain errors and omissions insurance, to the extent required by state law, for all liability associated with the preparation of this Report.

Disclaimer

THIS REPORT SHOULD NOT BE CONSIDERED AN APPRAISAL. In making any decision that relies upon my work, you should know that I have not followed the guidelines for development of an appraisal or analysis contained in the Uniform Standards of Professional Appraisal Practice of the Appraisal Foundation.

Unless otherwise specifically agreed to in writing:

The intended purpose of this report is to assist the Clear Capital account holder in making decisions within the scope of applicable statutory and regulatory requirements and performing required due diligence. This document is provided solely for the use of the Clear Capital account holder and not any other party, is not intended as any guarantee of value and/or condition of the subject property and should not be relied on as such. In the event that this document is found to be defective, incorrect, negligently prepared or unfit for its authorized use, Clear Capital's sole liability shall be to promptly refund the total fee expended by the account holder for this report or to replace it at no charge to the account holder, but in no event shall Clear Capital be responsible to the account holder for any indirect or consequential damages whatsoever. This warranty is in lieu of all other warranties, express or implied, except where otherwise required by law. The account holder shall notify Clear Capital within thirty (30) days of this report's delivery to the account holder if it believes that this document is defective, incorrect, negligently prepared or unfit for its authorized use. Under no circumstances may Clear Capital forms or their contents be published, copied, replicated, or mimicked.

Client(s): Wedgewood Inc

Property ID: 29148930

Page: 12 of 12