DRIVE-BY BPO

5028 LOWELL DRIVE

KANSAS CITY, MO 64129

52582

\$190,000

Loan Number • As-Is Value

by ClearCapital

Please Note: This report was completed with the following assumptions: Market Approach: Fair Market Price, Marketing Time: Typical. Important additional information relating to this report, including use and restrictions, is contained in an attached addendum which is an integral part of this report.

Address Inspection Date Loan Number Borrower Name	5028 Lowell Drive, Kansas City, MO 64129 02/18/2023 52582 Catamount Properties 2018 LLC	Order ID Date of Report APN County	8624816 02/18/2023 31630151800 Jackson	Property ID	33926683
Tracking IDs					
Order Tracking ID	02.17.23 BPO Request	Tracking ID 1	02.17.23 BPO F	Request	
Tracking ID 2		Tracking ID 3			

General Conditions		
Owner	Fulton Jacquelyn	Condition Comments
R. E. Taxes	\$1,404	Based on exterior observation, subject property is in Average
Assessed Value	\$15,011	condition. No immediate repair or modernization required.
Zoning Classification	Residential	
Property Type	SFR	
Occupancy	Occupied	
Ownership Type	Fee Simple	
Property Condition	Average	
Estimated Exterior Repair Cost	\$2,200	
Estimated Interior Repair Cost	\$0	
Total Estimated Repair	\$2,200	
НОА	No	
Visible From Street	Visible	
Road Type	Public	

Neighborhood & Market Da	ıta				
Location Type	Suburban	Neighborhood Comments			
Local Economy	Stable	The subject is located in a suburban neighborhood with sta			
Sales Prices in this Neighborhood	Low: \$148,000 High: \$282,000	property values and a balanced supply Vs demand of homes. The economy and employment conditions are stable.			
Market for this type of property	Remained Stable for the past 6 months.				
Normal Marketing Days	<180				

by ClearCapital

Current Listings				
	Subject	Listing 1 *	Listing 2	Listing 3
Street Address	5028 Lowell Drive	5417 Hunter Street	4712 Cedar Avenue	8713 E 58th Street
City, State	Kansas City, MO	Raytown, MO	Kansas City, MO	Kansas City, MO
Zip Code	64129	64133	64133	64129
Datasource	Tax Records	MLS	MLS	MLS
Miles to Subj.		1.79 1	2.56 1	1.73 ¹
Property Type	SFR	SFR	SFR	SFR
Original List Price \$	\$	\$224,900	\$185,000	\$220,000
List Price \$		\$199,900	\$185,000	\$200,000
Original List Date		12/02/2022	01/06/2023	10/18/2022
DOM · Cumulative DOM		77 · 78	42 · 43	122 · 123
Age (# of years)	75	68	55	52
Condition	Average	Average	Average	Average
Sales Type		Fair Market Value	Fair Market Value	Fair Market Value
Location	Neutral ; Residential	Neutral ; Residential	Neutral ; Residential	Neutral ; Residential
View	Neutral ; Residential	Neutral ; Residential	Neutral ; Residential	Neutral ; Residential
Style/Design	1.5 Stories Cape Cod	1 Story Ranch	1 Story Ranch	1 Story Ranch
# Units	1	1	1	1
Living Sq. Feet	1,546	1,600	1,386	1,568
Bdrm · Bths · ½ Bths	4 · 2	4 · 3	3 · 1 · 1	3 · 2
Total Room #	7	7	6	6
Garage (Style/Stalls)	Attached 1 Car	Attached 1 Car	Attached 2 Car(s)	Attached 2 Car(s)
Basement (Yes/No)	Yes	Yes	Yes	Yes
Basement (% Fin)	70%	100%	90%	90%
Basement Sq. Ft.	953	800	693	784
Pool/Spa				
Lot Size	0.230 acres	0.35 acres	0.28 acres	0.2 acres
Other	None	None	None	None

^{*} Listing 1 is the most comparable listing to the subject.

Listing Comments Why the comparable listing is superior or inferior to the subject.

- **Listing 1** Fair market property similar in condition and GLA to the subject. Active1 => Bath= \$-1500, GLA= \$-540, Lot= \$-120, Total= \$-2160, Net Adjusted Value= \$197740
- **Listing 2** Fair market property inferior in bed and bath count to the subject. Active2 => Bed= \$3000, Bath= \$1500, Half Bath= \$-1000, GLA= \$1600, Age= \$-300, Garage= \$-2000, Total= \$2800, Net Adjusted Value= \$187800
- **Listing 3** Fair market property similar in condition and superior in age to the subject. Active3 => Bed= \$3000, Age= \$-345, Garage= \$-2000, Total= \$655, Net Adjusted Value= \$200655

¹ Comp's "Miles to Subject" was calculated by the system.

² Comp's "Miles to Subject" provided by Real Estate Professional.

³ Subject \$/ft based upon as-is sale price.

by ClearCapital

Recent Sales				
	Subject	Sold 1	Sold 2 *	Sold 3
Street Address	5028 Lowell Drive	8406 E 49th Street	7125 Sni A Bar Road	6705 Fairway Drive
City, State	Kansas City, MO	Kansas City, MO	Kansas City, MO	Kansas City, MO
Zip Code	64129	64129	64129	64129
Datasource	Tax Records	MLS	MLS	MLS
Miles to Subj.		1.21 1	0.41 1	0.15 1
Property Type	SFR	SFR	SFR	SFR
Original List Price \$		\$189,000	\$175,000	\$235,000
List Price \$		\$179,000	\$175,000	\$235,000
Sale Price \$		\$185,000	\$195,000	\$235,000
Type of Financing		Conventional	Conventional	Conventional
Date of Sale		01/20/2023	08/05/2022	01/23/2023
DOM · Cumulative DOM	•	85 · 85	25 · 25	36 · 36
Age (# of years)	75	57	83	70
Condition	Average	Average	Average	Good
Sales Type		Fair Market Value	Fair Market Value	Fair Market Value
Location	Neutral ; Residential	Neutral ; Residential	Neutral ; Residential	Neutral ; Residential
View	Neutral ; Residential	Neutral ; Residential	Neutral ; Residential	Neutral ; Residential
Style/Design	1.5 Stories Cape Cod	1 Story Ranch	1.5 Stories Cape cod	1 Story Ranch
# Units	1	1	1	1
Living Sq. Feet	1,546	1,220	1,566	1,124
Bdrm · Bths · ½ Bths	4 · 2	3 · 2	3 · 2 · 1	4 · 2 · 1
Total Room #	7	6	6	7
Garage (Style/Stalls)	Attached 1 Car	Attached 2 Car(s)	Attached 1 Car	Attached 1 Car
Basement (Yes/No)	Yes	Yes	Yes	Yes
Basement (% Fin)	70%	100%	100%	100%
Basement Sq. Ft.	953	610	783	562
Pool/Spa				
Lot Size	0.230 acres	0.23 acres	0.4 acres	0.34 acres
Other	None	None	None	None
Net Adjustment		+\$3,990	+\$2,830	+\$610
Adjusted Price		\$188,990	\$197,830	\$235,610

^{*} Sold 2 is the most comparable sale to the subject.

¹ Comp's "Miles to Subject" was calculated by the system.

² Comp's "Miles to Subject" provided by Real Estate Professional.

³ Subject \$/ft based upon as-is sale price.

KANSAS CITY, MO 64129

52582 Loan Number

\$190,000 • As-Is Value

by ClearCapital

Recent Sales - Cont.

Reasons for Adjustments Why the comparable sale is superior or inferior to the subject.

- **Sold 1** Fair market property similar in condition and inferior in GLA to the subject. Sold1 => Bed= \$3000, GLA= \$3260, Age= \$-270, Garage= \$-2000, Total= \$3990, Net Adjusted Value= \$188990
- **Sold 2** Fair market property similar in condition and GLA to the subject. Sold2 => Bed= \$3000, Half Bath= \$-1000, Lot= \$-170, sold date= \$1000, Total= \$2830, Net Adjusted Value= \$197830
- **Sold 3** Fair market property similar in bed count and superior in condition to the subject. Sold3 => Condition= \$-2500, Half Bath= \$-1000, GLA= \$4220, Lot= \$-110, Total= \$610, Net Adjusted Value= \$235610

Client(s): Wedgewood Inc Property ID: 33926683 Effective: 02/18/2023 Page: 4 of 14

KANSAS CITY, MO 64129

52582 Loan Number

\$190,000• As-Is Value

by ClearCapital

Subject Sale	es & Listing His	tory					
Current Listing Status Not Currently Listed		Listing History Comments					
Listing Agency/F	irm			None Noted	1		
Listing Agent Na	me						
Listing Agent Ph	one						
# of Removed List Months	stings in Previous 12	0					
# of Sales in Pre Months	evious 12	0					
Original List Date	Original List Price	Final List Date	Final List Price	Result	Result Date	Result Price	Source

Marketing Strategy				
	As Is Price	Repaired Price		
Suggested List Price	\$192,000	\$196,400		
Sales Price	\$190,000	\$194,400		
30 Day Price	\$189,000			
Comments Pegarding Pricing S	tratagy			

Comments Regarding Pricing Strategy

The subject is located in a suburban residential neighborhood close to major roads, rail road tracks, commercials, retail amenities and close to other non residential properties. There are no apparent adverse factors which should affect the subject's marketability. Within 1 mile +/-30% GLA and +/-30 year built there were not enough comps, thus it was necessary to exceed search parameters. To find comparable that reinforced the subject's GLA, age, and condition necessitated a search using distances over one mile. Due to dearth of comps in the subject same side it was necessary to exceed major roads and rail road tracks. To maximize the accuracy of initial valuation, I have elected to increase the time span of closed sales past the favorable 3-month window to find comparable that required the fewest net adjustment. The tolerance of bed/bath, lot size, style and garage was exceeded to find comps. The year built of the comps available in the subject market were superior than that of the subject, hence was unable to bracket the year built of list comps. At the time of sale the sold comparable 1 and 2 properties may have had multiple offers or a concession was given and not noted. The BPO report must take these sales into consideration in terms of comparable selection. In delivering final valuation, most weight has been placed on CS2 and CL1 as they are most similar to subject condition.

Client(s): Wedgewood Inc

Property ID: 33926683

KANSAS CITY, MO 64129

52582 Loan Number

\$190,000• As-Is Value

by ClearCapital

Clear Capital Quality Assurance Comments Addendum

Reviewer's The broker's as-is conclusion reflects the market for the subject. Comps are within a reasonable distance, relatively current, and accurately reflect **Notes** the subject's defining characteristics. Thus, the as-is conclusion appears to be adequately supported.

Client(s): Wedgewood Inc Property ID: 33926683 Effective: 02/18/2023 Page: 6 of 14

Subject Photos

by ClearCapital



Front



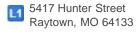
Address Verification



Street

by ClearCapital





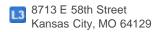


Front





Front

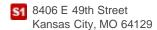




Front

Sales Photos

by ClearCapital





Front

52 7125 SNI A BAR Road Kansas City, MO 64129



Front

6705 Fairway Drive Kansas City, MO 64129



Front

by ClearCapital

ClearMaps Addendum ☆ 5028 Lowell Drive, Kansas City, MO 64129 **Address** Loan Number 52582 Suggested List \$192,000 **Sale** \$190,000 Suggested Repaired \$196,400 Clear Capital SUBJECT: 5028 Lowell Dr, Kansas City, MO 64129 E A7th St. L2 Eastwood Trfy E 51st St. Two Rivers Behavioral Health System-ER L1 £ 63rd St. E 63rd St. RAYTOWN E 63rd St. mapqvs81 @2023 ClearCapital.com, Inc. Address Miles to Subject Comparable **Mapping Accuracy** Subject 5028 Lowell Drive, Kansas City, MO 64129 Parcel Match L1 Listing 1 5417 Hunter Street, Kansas City, MO 64133 1.79 Miles ¹ Parcel Match Listing 2 4712 Cedar Avenue, Kansas City, MO 64133 2.56 Miles ¹ Parcel Match Listing 3 8713 E 58th Street, Kansas City, MO 64129 1.73 Miles ¹ Parcel Match **S1** Sold 1 8406 E 49th Street, Kansas City, MO 64129 1.21 Miles ¹ Parcel Match S2 Sold 2 7125 Sni A Bar Road, Kansas City, MO 64129 0.41 Miles 1 Parcel Match **S**3 Sold 3 6705 Fairway Drive, Kansas City, MO 64129 0.15 Miles ¹ Parcel Match ¹ The Comparable "Distance from Subject" value has been calculated by the Clear Capital system. ² The Comparable "Distance from Subject" value has been provided by the Real Estate Professional.

KANSAS CITY, MO 64129

52582 Loan Number

\$190,000 • As-Is Value

by ClearCapital

Addendum: Report Purpose

Market Approach and Market Time

The Market Approach of this report, as established by the customer, is: **Fair Market Price**. (See definition below.) The Marketing Time as specified by the customer is **Typical**. (See definition below.)

Definitions:

Fair Market Price A price at which the property would sell between a willing buyer and a willing seller neither being

compelled by undue pressure and both having reasonable knowledge of relevant facts.

Distressed Price A price at which the property would sell between a willing buyer and a seller acting under duress.

Marketing Time The amount of time the property is exposed to a pool of prospective buyers before going into contract.

The customer either specifies the number of days, requests a marketing time that is typical to the

subject's market area and/or requests an abbreviated marketing time.

Typical for Local Market The estimated time required to adequately expose the subject property to the market resulting in a

contract of sale.

Client(s): Wedgewood Inc

Property ID: 33926683

Page: 11 of 14

KANSAS CITY, MO 64129

52582

\$190,000
• As-Is Value

Loan Number

Addendum: Report Purpose - cont.

Report Instructions

by ClearCapital

This section shows the instructions that were approved by the customer and provided to the broker prior to completing the report. Instructions last updated: 7/17/2017

Purpose:

Please determine a fair market price for this property at which it would sell in a typical marketing time for the area.

Customer Specific Requests:

If the property is commercial or mixed use, please stop and contact Clear Capital as soon as possible

Form Help:

There are blue question marks (?) throughout this form. These are designed to offer guidance for that particular section of the form. Please click on them for help.

Comparable Requirements:

- 1. Please use fair market comps from the same neighborhood, block or subdivision whenever possible.
- 2. Please only use REO comparables if the market is driven by REOs and they are comparable in characteristics and condition.
- 3. Please use comps that have closed in the past 3 months to show the current market conditions or comment in the report if this is not possible. In rapidly changing markets, active listing comps should be given equal or greater weight than sold comps in your analysis. Standard Instructions:
- 1. Clear Capital Code Of Conduct Please make sure that you are always abiding by the Clear Capital Code of Conduct when completing valuation reports.
- 2. If the subject is currently listed, please consider all available information pertaining to the subject's condition. This information should be utilized when developing the assumption of the subject's condition.
- 3. Use the subject characteristics provided in the report Grid (if preloaded) to evaluate the property. This information is from a full interior appraisal and is assumed to be most accurate. If your inspection reveals obvious inaccuracies, please explain in the narrative of the report.
- 4. Include sufficient detail to help our mutual customer gain a complete understanding of the subject's neighborhood such as neighborhood desirability, amenities, parks, schools, commercial or industrial influences, REO activity, traffic, board-up-homes, etc.
- 5. Do not approach occupants or owners.
- 6. If the subject is a Commercial property, contact Clear Capital immediately at 530-582-5011 for direction on how to proceed with the report.
- 7. Please do not accept if you or your office has completed a report on this property in the last month, are currently listing this property, or have any vested interest in the subject property.
- 8. Clear Capital does not allow any log ins from IP addresses from foreign countries. This includes, but is not limited to; data entry services, form completion services, etc. Also, it is against Clear Capital code of conduct to share your password with anyone who is not a W2 employee in your office.
- 9. Clear Capital and our mutual customers greatly appreciate your expertise. If you cannot personally inspect the property, select comparables, and determine a price for the subject, please do not accept this report. Per the standards and guidelines adopted by Clear Capital and other industry leaders, the use of assistants to complete any of the aforementioned tasks is not permitted.

Client(s): Wedgewood Inc

Property ID: 33926683

Page: 12 of 14

KANSAS CITY, MO 64129

52582 Loan Number

\$190,000• As-Is Value

by ClearCapital

Report Instructions - cont.

Due to the importance of an independent opinion of price, please do not discuss your price with anyone or be influenced by list price, pending offers, accept comp packets, repair estimates or the listing agent's opinion.

1. One current, original photo of the front of the subject 2. One address verification photo 3. One street scene photo looking down the street 4. MLS listing and sold comp photos required, please comment if no MLS.

Client(s): Wedgewood Inc Property ID: 33926683 Effective: 02/18/2023 Page: 13 of 14



KANSAS CITY, MO 64129

52582

\$190,000

As-Is Value

by ClearCapital

Loan Number

Broker Information

Broker Name Clemens Przybylski Company/Brokerage Bang Realty Missouri Inc

License No 2000151145 **Address** 905 McGee St. Suite 148 Kansas

city MO 64105

License Expiration 06/30/2024 License State MO

Phone 3143343438 Email kcbpo@bangrealty.com

Broker Distance to Subject 6.14 miles **Date Signed** 02/18/2023

By confirming the above contact and real estate license information and submitting the report, the above signed hereby certifies and agrees that: 1) I personally took the pictures, selected comparables, and determined the price conclusion. 2) To the best of my knowledge, the statements of fact contained in this report are true and correct. 3) The reported analyses, opinions, and conclusions are my personal, impartial, and unbiased professional analyses, opinions, and conclusions. 4) I have no present or prospective interest in the property that is the subject of this report and no personal interest with respect to the parties involved. 5) I have no bias with respect to the property that is the subject of this report or to the parties involved with this assignment. 6) My compensation for completing this assignment is not contingent upon the development or reporting of a predetermined price point. 7) I did not base, either partially or completely, my analysis and/or opinion and conclusions in this report on race, color, religion, sex, age, marital status, handicap, familial status, or national origin of either the prospective owners or occupants of the subject property or of the present owners or occupants of the properties in the vicinity of the subject property or on any other basis prohibited by law. 8) I maintain errors and omissions insurance, to the extent required by state law, for all liability associated with the preparation of this Report.

Disclaimer

This document is not an appraisal as defined by USPAP (Uniform Standards of Professional Appraisal Practice). It is not to be construed as an appraisal and may not be used as such for any purpose.

Unless otherwise specifically agreed to in writing:

The intended purpose of this report is to assist the Clear Capital account holder in making decisions within the scope of applicable statutory and regulatory requirements and performing required due diligence. This document is provided solely for the use of the Clear Capital account holder and not any other party, is not intended as any guarantee of value and/or condition of the subject property and should not be relied on as such. In the event that this document is found to be defective, incorrect, negligently prepared or unfit for its authorized use, Clear Capital's sole liability shall be to promptly refund the total fee expended by the account holder for this report or to replace it at no charge to the account holder, but in no event shall Clear Capital be responsible to the account holder for any indirect or consequential damages whatsoever. This warranty is in lieu of all other warranties, express or implied, except where otherwise required by law. The account holder shall notify Clear Capital within thirty (30) days of this report's delivery to the account holder if it believes that this document is defective, incorrect, negligently prepared or unfit for its authorized use. Under no circumstances may Clear Capital forms or their contents be published, copied, replicated, or mimicked.

Client(s): Wedgewood Inc Property ID: 33926683 Effective: 02/18/2023 Page: 14 of 14