# **DRIVE-BY BPO**

#### 70 S CAMELLIA PARK CIRCLE

TOMBALL, TX 77375

**53928** Loan Number

**\$600,000**• As-Is Value

by ClearCapital

Please Note: This report was completed with the following assumptions: Market Approach: Fair Market Price, Marketing Time: Typical. Important additional information relating to this report, including use and restrictions, is contained in an attached addendum which is an integral part of this report.

| Inspection Date Loan Number | 70 S Camellia Park Circle, Tomball, TX 77375<br>06/07/2023<br>53928<br>Breckenridge Property Fund 2016 LLC | Order ID Date of Report APN County | 8773906<br>06/07/2023<br>13233500300<br>Harris | Property ID 03 | 34253991 |
|-----------------------------|--|------------------------------------|--|----------------|----------|
| Tracking IDs                |  |                                    |  |                |          |
| T 1: ID 0                   | 06.07.23 BPO Request   | Tracking ID 1                      | 06.07.23 BPO Re                                | quest          |          |

| General Conditions             |                     |  |  |  |  |  |
|--------------------------------|---------------------|--|--|--|--|--|
| Owner                          | JEHU A TORRES       | Condition Comments   |  |  |  |  |
| R. E. Taxes                    | \$13,687            | The subject property structure appears to be maintained. There   |  |  |  |  |
| Assessed Value                 | \$539,360           | are no visible repair items. The yard is not maintained. It needs  |  |  |  |  |
| Zoning Classification          | Single Family Resid | to be mowed and deweeded. There is a variance between the square footage of 3165 listed in the tax record and the square |  |  |  |  |
| Property Type                  | SFR                 | footage of 3204 listed in the prior mls. Used the tax record   |  |  |  |  |
| Occupancy                      | Occupied            | information to complete the report. Recommend having the   |  |  |  |  |
| Ownership Type                 | Fee Simple          | property professionally measured and adjust the value accordingly.   |  |  |  |  |
| Property Condition             | Average             | accordingly.   |  |  |  |  |
| Estimated Exterior Repair Cost |                     |  |  |  |  |  |
| Estimated Interior Repair Cost |                     |  |  |  |  |  |
| Total Estimated Repair         |                     |  |  |  |  |  |
| НОА                            | No                  |  |  |  |  |  |
| Visible From Street            | Visible             |  |  |  |  |  |
| Road Type                      | Public              |  |  |  |  |  |
|                                |                     |  |  |  |  |  |

| Neighborhood & Market Da          | nta                                    |   |  |  |  |
|-----------------------------------|--|---|--|--|--|
| Location Type                     | Suburban                               | Neighborhood Comments   |  |  |  |
| Local Economy                     | Stable                                 | The subject neighborhood is located in a master planned   |  |  |  |
| Sales Prices in this Neighborhood | Low: \$395,000<br>High: \$820,050      | community. Amenities include parks, pools, walking paths, shopping centers, restaurants, entertainment venues and           |  |  |  |
| Market for this type of property  | Remained Stable for the past 6 months. | medical facilities. There is no HOA. Deed restrictions are enforced by the township. There is a shortage of active listings |  |  |  |
| Normal Marketing Days             | <90                                    | in the neighborhood.  |  |  |  |

| Current Listings       |                           |                         |                       |                                |
|------------------------|---------------------------|-------------------------|-----------------------|--------------------------------|
|                        | Subject                   | Listing 1 *             | Listing 2             | Listing 3                      |
| Street Address         | 70 S Camellia Park Circle | 30 E Wading Pond Circle | 10 Witherbee Place    | 26 Whispering Thicket<br>Place |
| City, State            | Tomball, TX               | Tomball, TX             | Tomball, TX           | Tomball, TX                    |
| Zip Code               | 77375                     | 77375                   | 77375                 | 77375                          |
| Datasource             | MLS                       | MLS                     | MLS                   | MLS                            |
| Miles to Subj.         |                           | 0.23 1                  | 0.50 1                | 0.63 1                         |
| Property Type          | SFR                       | SFR                     | SFR                   | SFR                            |
| Original List Price \$ | \$                        | \$615,000               | \$699,000             | \$635,000                      |
| List Price \$          |                           | \$589,000               | \$699,000             | \$605,000                      |
| Original List Date     |                           | 04/06/2023              | 04/21/2023            | 01/13/2023                     |
| DOM · Cumulative DOM   |                           | 62 · 62                 | 47 · 47               | 145 · 145                      |
| Age (# of years)       | 11                        | 9                       | 11                    | 9                              |
| Condition              | Average                   | Average                 | Average               | Average                        |
| Sales Type             |                           | Fair Market Value       | Fair Market Value     | Fair Market Value              |
| Location               | Neutral ; Residential     | Neutral ; Residential   | Neutral ; Residential | Neutral ; Residential          |
| View                   | Neutral ; Residential     | Neutral ; Residential   | Neutral ; Residential | Neutral ; Residential          |
| Style/Design           | 2 Stories Traditional     | 2 Stories Traditional   | 1 Story Traditional   | 2 Stories Traditional          |
| # Units                | 1                         | 1                       | 1                     | 1                              |
| Living Sq. Feet        | 3,165                     | 2,944                   | 2,756                 | 3,260                          |
| Bdrm · Bths · ½ Bths   | 4 · 3 · 1                 | 4 · 3 · 1               | 3 · 3                 | 4 · 2                          |
| Total Room #           | 12                        | 10                      | 8                     | 9                              |
| Garage (Style/Stalls)  | Attached 2 Car(s)         | Attached 3 Car(s)       | Attached 2 Car(s)     | Attached 2 Car(s)              |
| Basement (Yes/No)      | No                        | No                      | No                    | No                             |
| Basement (% Fin)       | 0%                        | 0%                      | 0%                    | 0%                             |
| Basement Sq. Ft.       |                           |                         |                       |                                |
| Pool/Spa               |                           |                         |                       |                                |
| Lot Size               | 0.20 acres                | 0.26 acres              | 0.24 acres            | 0.18 acres                     |
| Other                  |                           |                         |                       |                                |

<sup>\*</sup> Listing 1 is the most comparable listing to the subject.

Listing Comments Why the comparable listing is superior or inferior to the subject.

- **Listing 1** Smaller square footage. Same number of bedrooms and bathrooms. 2 less living areas. Similar age. Larger lot size. Larger garage.
- Listing 2 Smaller square footage. 1 less bedroom. 3 less living areas. Same number of full baths. 1 less half bath. Same age. Larger lot size
- **Listing 3** Larger square footage. Same number of bedrooms. 3 less living areas. 1 less full bath. 1 less half bath. similar age. Similar lot size.

<sup>&</sup>lt;sup>1</sup> Comp's "Miles to Subject" was calculated by the system.

<sup>&</sup>lt;sup>2</sup> Comp's "Miles to Subject" provided by Real Estate Professional.

<sup>&</sup>lt;sup>3</sup> Subject \$/ft based upon as-is sale price.

|                        | Subject                   | Sold 1 *                | Sold 2                      | Sold 3                |
|------------------------|---------------------------|-------------------------|-----------------------------|-----------------------|
| Street Address         | 70 S Camellia Park Circle | 10 Inland Prairie Drive | 35 Whispering Thicket Place | 18 Canoe Bend Court   |
| City, State            | Tomball, TX               | Tomball, TX             | Tomball, TX                 | Tomball, TX           |
| Zip Code               | 77375                     | 77375                   | 77375                       | 77375                 |
| Datasource             | MLS                       | MLS                     | MLS                         | MLS                   |
| Miles to Subj.         |                           | 0.58 1                  | 0.66 1                      | 0.65 1                |
| Property Type          | SFR                       | SFR                     | SFR                         | SFR                   |
| Original List Price \$ |                           | \$620,000               | \$599,000                   | \$635,000             |
| List Price \$          |                           | \$599,000               | \$599,000                   | \$620,000             |
| Sale Price \$          |                           | \$590,000               | \$605,000                   | \$615,000             |
| Type of Financing      |                           | Cash                    | Conventional                | Conventional          |
| Date of Sale           |                           | 12/19/2022              | 04/24/2023                  | 04/05/2023            |
| DOM · Cumulative DOM   | ·                         | 45 · 45                 | 46 · 46                     | 191 · 191             |
| Age (# of years)       | 11                        | 10                      | 10                          | 11                    |
| Condition              | Average                   | Average                 | Average                     | Average               |
| Sales Type             |                           | Fair Market Value       | Fair Market Value           | Fair Market Value     |
| Location               | Neutral ; Residential     | Neutral ; Residential   | Neutral ; Residential       | Neutral ; Residential |
| View                   | Neutral ; Residential     | Neutral ; Residential   | Neutral ; Residential       | Neutral ; Residential |
| Style/Design           | 2 Stories Traditional     | 2 Stories Traditional   | 2 Stories Traditional       | 2 Stories Traditional |
| # Units                | 1                         | 1                       | 1                           | 1                     |
| Living Sq. Feet        | 3,165                     | 3,266                   | 3,144                       | 3,406                 |
| Bdrm · Bths · ½ Bths   | 4 · 3 · 1                 | 4 · 3 · 1               | 5 · 4                       | 4 · 3 · 1             |
| Total Room #           | 12                        | 11                      | 10                          | 10                    |
| Garage (Style/Stalls)  | Attached 2 Car(s)         | Attached 2 Car(s)       | Attached 2 Car(s)           | Attached 2 Car(s)     |
| Basement (Yes/No)      | No                        | No                      | No                          | No                    |
| Basement (% Fin)       | 0%                        | 0%                      | 0%                          | 0%                    |
| Basement Sq. Ft.       |                           |                         |                             |                       |
| Pool/Spa               |                           |                         |                             |                       |
| Lot Size               | 0.20 acres                | 0.16 acres              | 0.17 acres                  | 0.20 acres            |
| Other                  |                           | 650                     |                             |                       |
| Net Adjustment         |                           | -\$3,050                | +\$650                      | -\$7,250              |
| Adjusted Price         |                           | \$586,950               | \$605,650                   | \$607,750             |

<sup>\*</sup> Sold 1 is the most comparable sale to the subject.

Reasons for Adjustments Why the comparable sale is superior or inferior to the subject.

- Sold 1 Larger square footage. Same number of bedrooms and bathrooms. 1 less living area. Similar age. Similar lot size.
- **Sold 2** Slightly smaller square footage. 1 additional bedroom. 3 less living areas. 1 additional full bath. 1 less half bath. Similar age. Similar lot size.
- **Sold 3** Larger square footage. Same number of bedrooms and bathrooms. 2 less living areas. Same age. Similar lot size.

<sup>&</sup>lt;sup>1</sup> Comp's "Miles to Subject" was calculated by the system.

<sup>&</sup>lt;sup>2</sup> Comp's "Miles to Subject" provided by Real Estate Professional.

<sup>&</sup>lt;sup>3</sup> Subject \$/ft based upon as-is sale price.

TOMBALL, TX 77375

53928 Loan Number **\$600,000**• As-Is Value

by ClearCapital

| Current Listing Status                 |                        | Not Currently Listed   |                     | Listing History Comments                          |             |              |        |
|--|------------------------|--|---------------------|---|-------------|--------------|--------|
| Listing Agency/F                       | irm                    |  |                     | An extensive search of the Houston MLS system was |             |              |        |
| Listing Agent Name Listing Agent Phone |                        | completed. The most recent sale for the subject property was |                     |   |             |              |        |
|  |                        |  |                     | 4/05/2013. The property sold for \$369,438.       |             |              |        |
| # of Removed Li<br>Months              | stings in Previous 12  | 0  |                     |   |             |              |        |
| # of Sales in Pre<br>Months            | evious 12              | 0  |                     |   |             |              |        |
| Original List<br>Date                  | Original List<br>Price | Final List<br>Date   | Final List<br>Price | Result  | Result Date | Result Price | Source |

| Marketing Strategy           |             |   |  |  |
|------------------------------|-------------|---|--|--|
|                              | As Is Price | Repaired Price  |  |  |
| Suggested List Price         | \$605,000   | \$605,000   |  |  |
| Sales Price                  | \$600,000   | \$600,000   |  |  |
| 30 Day Price                 | \$590,000   |   |  |  |
| Comments Regarding Pricing S | Strategy    |   |  |  |
| UT1:                         |             | a campa an the animing of value in an appreciaal developed by |  |  |

"This represents an estimated sale price for this property. It is not the same as the opinion of value in an appraisal developed by a licensed appraiser under the Uniform Standards of Professional Appraisal Practice." There are no anticipated seller concessions.

### Clear Capital Quality Assurance Comments Addendum

**Reviewer's** The broker's as-is conclusion reflects the market for the subject. Comps are within a reasonable distance, relatively current, and accurately reflect **Notes** the subject's defining characteristics. Thus, the as-is conclusion appears to be adequately supported.

Client(s): Wedgewood Inc

Property ID: 34253991

**DRIVE-BY BPO** 

# **Subject Photos**



Front



Address Verification

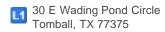


Side



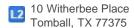
Other

# **Listing Photos**





Front





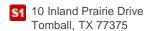
Front

26 Whispering Thicket Place Tomball, TX 77375



Front

## **Sales Photos**





Front

35 Whispering Thicket Place Tomball, TX 77375

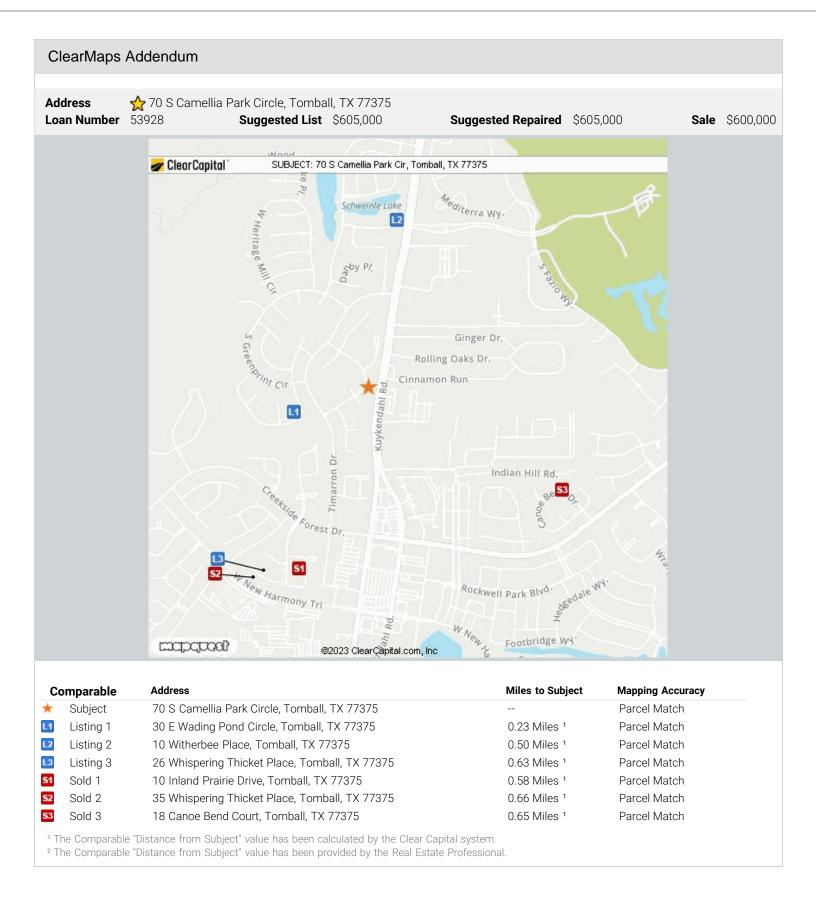


Front

18 Canoe Bend Court Tomball, TX 77375



Front



TOMBALL, TX 77375 Loan Number

**\$600,000**• As-Is Value

53928

by ClearCapital

### Addendum: Report Purpose

#### Market Approach and Market Time

The Market Approach of this report, as established by the customer, is: **Fair Market Price**. (See definition below.) The Marketing Time as specified by the customer is **Typical**. (See definition below.)

Definitions:

Fair Market Price A price at which the property would sell between a willing buyer and a willing seller neither being

compelled by undue pressure and both having reasonable knowledge of relevant facts.

Distressed Price A price at which the property would sell between a willing buyer and a seller acting under duress.

Marketing Time The amount of time the property is exposed to a pool of prospective buyers before going into contract.

The customer either specifies the number of days, requests a marketing time that is typical to the

subject's market area and/or requests an abbreviated marketing time.

Typical for Local Market The estimated time required to adequately expose the subject property to the market resulting in a

contract of sale.

Client(s): Wedgewood Inc

Property ID: 34253991

Effective: 06/07/2023 F

TOMBALL, TX 77375

**53928** Loan Number

**\$600,000**• As-Is Value

by ClearCapital

#### Addendum: Report Purpose - cont.

#### **Report Instructions**

This section shows the instructions that were approved by the customer and provided to the broker prior to completing the report.

\*\*\* Please Note: This is a RUSH assignment. Do not accept if you cannot meet the current due date and time. Please reference the set terms and contact Clear Capital at 530.582.5011 if you require any changes. Thanks! \*\*\*

Instructions last updated: 7/17/2017

Purpose:

Please determine a fair market price for this property at which it would sell in a typical marketing time for the area.

Customer Specific Requests:

\*\*If the property is commercial or mixed use, please stop and contact Clear Capital as soon as possible\*\*

Form Help:

There are blue question marks (?) throughout this form. These are designed to offer guidance for that particular section of the form. Please click on them for help.

Comparable Requirements:

- 1. Please use fair market comps from the same neighborhood, block or subdivision whenever possible.
- 2. Please only use REO comparables if the market is driven by REOs and they are comparable in characteristics and condition.
- 3. Please use comps that have closed in the past 3 months to show the current market conditions or comment in the report if this is not possible. In rapidly changing markets, active listing comps should be given equal or greater weight than sold comps in your analysis. Standard Instructions:
- 1. Clear Capital Code Of Conduct Please make sure that you are always abiding by the Clear Capital Code of Conduct when completing valuation reports.
- 2. If the subject is currently listed, please consider all available information pertaining to the subject's condition. This information should be utilized when developing the assumption of the subject's condition.
- 3. Use the subject characteristics provided in the report Grid (if preloaded) to evaluate the property. This information is from a full interior appraisal and is assumed to be most accurate. If your inspection reveals obvious inaccuracies, please explain in the narrative of the report.
- 4. Include sufficient detail to help our mutual customer gain a complete understanding of the subject's neighborhood such as neighborhood desirability, amenities, parks, schools, commercial or industrial influences, REO activity, traffic, board-up-homes, etc.
- 5. Do not approach occupants or owners.
- 6. If the subject is a Commercial property, contact Clear Capital immediately at 530-582-5011 for direction on how to proceed with the report.
- 7. Please do not accept if you or your office has completed a report on this property in the last month, are currently listing this property, or have any vested interest in the subject property.
- 8. Clear Capital does not allow any log ins from IP addresses from foreign countries. This includes, but is not limited to; data entry services, form completion services, etc. Also, it is against Clear Capital code of conduct to share your password with anyone who is not a W2 employee in your office.

Client(s): Wedgewood Inc

Property ID: 34253991

Effective: 06/07/2023 Page: 10 of 12

TOMBALL, TX 77375

53928 Loan Number **\$600,000**• As-Is Value

#### Report Instructions - cont.

by ClearCapital

9. Clear Capital and our mutual customers greatly appreciate your expertise. If you cannot personally inspect the property, select comparables, and determine a price for the subject, please do not accept this report. Per the standards and guidelines adopted by Clear Capital and other industry leaders, the use of assistants to complete any of the aforementioned tasks is not permitted.

Due to the importance of an independent opinion of price, please do not discuss your price with anyone or be influenced by list price, pending offers, accept comp packets, repair estimates or the listing agent's opinion.

1. One current, original photo of the front of the subject 2. One address verification photo 3. One street scene photo looking down the street 4. MLS listing and sold comp photos required, please comment if no MLS.

Client(s): Wedgewood Inc Property ID: 34253991 Effective: 06/07/2023 Page: 11 of 12

TOMBALL, TX 77375

53928 Loan Number **\$600,000**• As-Is Value

by ClearCapital

#### **Broker Information**

Broker Name Jamelyn Quinn Company/Brokerage Village Realty

**License No** 457981 **Address** 3003 Felton Springs Spring TX

77386 **License Expiration**05/31/2025 **License State**TX

Phone 2812165012 Email jamie@jamiequinn.com

**Broker Distance to Subject** 9.28 miles **Date Signed** 06/07/2023

By confirming the above contact and real estate license information and submitting the report, the above signed hereby certifies and agrees that: 1) I personally took the pictures, selected comparables, and determined the price conclusion. 2) To the best of my knowledge, the statements of fact contained in this report are true and correct. 3) The reported analyses, opinions, and conclusions are my personal, impartial, and unbiased professional analyses, opinions, and conclusions. 4) I have no present or prospective interest in the property that is the subject of this report and no personal interest with respect to the parties involved. 5) I have no bias with respect to the property that is the subject of this report or to the parties involved with this assignment. 6) My compensation for completing this assignment is not contingent upon the development or reporting of a predetermined price point. 7) I did not base, either partially or completely, my analysis and/or opinion and conclusions in this report on race, color, religion, sex, age, marital status, handicap, familial status, or national origin of either the prospective owners or occupants of the subject property or of the present owners or occupants of the properties in the vicinity of the subject property or on any other basis prohibited by law. 8) I maintain errors and omissions insurance, to the extent required by state law, for all liability associated with the preparation of this Report.

#### **Disclaimer**

THIS REPORT SHOULD NOT BE CONSIDERED AN APPRAISAL. In making any decision that relies upon my work, you should know that I have not followed the guidelines for development of an appraisal or analysis contained in the Uniform Standards of Professional Appraisal Practice of the Appraisal Foundation.

#### Unless otherwise specifically agreed to in writing:

The intended purpose of this report is to assist the Clear Capital account holder in making decisions within the scope of applicable statutory and regulatory requirements and performing required due diligence. This document is provided solely for the use of the Clear Capital account holder and not any other party, is not intended as any guarantee of value and/or condition of the subject property and should not be relied on as such. In the event that this document is found to be defective, incorrect, negligently prepared or unfit for its authorized use, Clear Capital's sole liability shall be to promptly refund the total fee expended by the account holder for this report or to replace it at no charge to the account holder, but in no event shall Clear Capital be responsible to the account holder for any indirect or consequential damages whatsoever. This warranty is in lieu of all other warranties, express or implied, except where otherwise required by law. The account holder shall notify Clear Capital within thirty (30) days of this report's delivery to the account holder if it believes that this document is defective, incorrect, negligently prepared or unfit for its authorized use. Under no circumstances may Clear Capital forms or their contents be published, copied, replicated, or mimicked.

Client(s): Wedgewood Inc

Property ID: 34253991

Page: 12 of 12